C and O Isotopes of the Riópar Non-Sulfide Zn Ores (Albacete, SE Spain)

/ DIDAC NAVARRO-CIURANA (1*), MERCÈ CORBELLA (1), ESTEVE CARDELLACH (1), LUIS ALBERTO CAMPOS-QUISPE (1), DAVID GÓMEZ-GRAS (1), ALBERT GRIERA (1), ELENA VINDEL (2), LINDA DANIELE (3)

- (1) Dpt. de Geologia. Edifici C. Universitat Autònoma de Barcelona. Bellaterra (España)
- (2) Dpt. de Cristalografía y Mineralogía. Facultad de C. Geológicas. Universidad Complutense de Madrid. Madrid (España)
- (3) Dpt. de Geología. Facultad de C. Físicas y Matemáticas. Universidad de Chile. Santiago (Chile)

INTRODUCTION

Recent improvements in extraction technologies for the treatment of nonsulfide Zn ores (acid-leaching, solventextraction, electrowinning) paves the way for a renewal of economic interest for this ore-type (Boni et al., 2003). Although the term "calamine" is not by the International recognized Mineralogical Association (IMA), it is a convenient mining term used to designate a mixture of non-sulfide Zn minerals such as carbonates (smithsonite, hydrozincite), silicates (willemite, hemimorphite) and oxides (zincite, franklinite). Calamine ores may originated by hypogenic or supergenic processes (Large, 2001; Hitzman et al., 2003). The hypogene calamine deposits usually contain willemite, zincite or franklinite, whereas the supergene deposits are mainly composed of smithsonite, hydrozincite or hemimorphite (Reichert, 2007). The "Reales Fábricas de Alcaraz" factory, located in Riópar (Albacete, SE Spain), were established in the late XVIII century. They constituted the first metallurgical brass plant of the Iberian Peninsula and the second of Europe. The Zn came from the nearby calamine mines which produced a minimum of ~20,000 t along its mining history (Navarro-Ciurana et al., 2014).

In this contribution the description of the Riópar calamines together with C and O

isotope data are presented. Results constrain the non-sulfide Zn deposit-type, the formation temperature, the fluid origin and the carbon source involved in the calamine genesis.

GEOLOGICAL SETTING

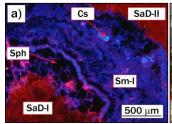
The Riópar area is located at the limit between the External and Internal Prebetic Basins, situated at the northern boundary of the Mesozoic Betic Rift. The Prebetic Zone consists of a transfer fault area with a succession of folds and thrusts of NE-SW direction verging towards the NE. The Riópar area is affected by W-E trending and S-dipping San Jorge and NW-SE trending Socovos strike-slip dextral faults (Navarro-Ciurana et al., 2014). Triassic age sandstones and carbonates of Lower to Middle Jurassic age crop out in the N block of the Socovos fault, whereas carbonates of Upper Cretaceous age appear in the S block of the San Jorge fault. Upper Jurassic to Lower Cretaceous age carbonates crop out between the two faults.


ORE-TYPES


Two ore-types have been identified in the Riópar area: hypogene Zn-(Pb-Fe) Mississippi Valley-Type (MVT) sulfides and non-sulfide Zn-carbonates and hydroxides. The hypogene ore is hosted by hydrothermal dolostones which replace the Upper Jurassic to Lower Cretaceous age carbonates (Navarro-

Ciurana et al., 2014). The old mines are aligned along the footwall block of the San Jorge fault, which probably focused most of the dolomitizing and ore-bearing hydrothermal fluids. The hypogene paragenesis consists of replacive to sucrosic dolomite, early saddle dolomite, Zn-Fe-Pb sulfides (marcasite, sphalerite and galena), late saddle dolomite and rombohedral dolomite replacing sphalerite (Fig. 1).

Calamine ores are found replacing the hypogene Zn-sulfides and as karst-infills. consist of Zn-carbonates Thev (smithsonite and scarce hydrozincite), associated with abundant Fe-(hydr)oxides (goethite and hematite) and minor Pb-carbonates (cerussite) (Fig. 1). Three smithsonite types have been recognized: Type-I consists of brown anhedral microcrystalline aggregates as encrustations replacing sphalerite. It presents bright to dull dark blue cathodoluminescence (Fig. 1a). Type-II refers to brownish botryoidal aggregates rugged appearance, replacing sphalerite (Fig. 1b), showing a pink to red bright luminescence. Type-III smithsonite appears as grayish botryoidal aggregates of 400 µm to 1cm in size in karstic cavities (Fig. 1c). It presents alternating bands of bright to dark blue and pink luminescence. Hydrozincite is scarce and appears as milky white botryoidal encrustations in cavities replacing smithsonite (Fig. 1d). The non-sulfide Zn mineral assemblage










fig 1 a) Cathodoluminiscence image of Type-I smithonite (Sm-I) replacing sphalerite. b) Micro-photograph under transmitted light of Type-II smithsonite (Sm-II) replacing sphalerite. c) Secondary electron microscopy micrograph of Type-III smithsonite (Sm-III) filling a karst cavity (Kc). d) Photograph of hydrozincite (Hz) replacing Type-II smithsonite as encrustation in cavity. SaD-I: early saddle dolomite; Sph: sphalerite; SaD-II: late saddle dolomite; Cs: cerussite; Fe-O: Fe-(hydr)oxides.

palabras clave: Isótopos de O/C, Mineralizaciones de Zn no sulfuradas, Calamina, Prebético, Riópar.

key words: 0/C Isotopes, Non-Sulfide Zn Ore, Calamine, Prebetic, Riópar.

(smithsonite and hydrozincite) and their textures (replacements of hypogene Znsulfides and accumulations in karst-infill cavities) points to a supergene origin.

C AND O ISOTOPE DATA

The different smithsonite-types exhibit a narrow range of δ^{18} O values, +27.8 to +29.6% V-SMOW (Fig. 2). This data points to an almost constant δ^{18} O composition and temperature of fluids during the calamine formation (Coppola et al., 2008). As calamine minerals appear to be supergenic, they must represent the product of oxidation of primary sulfides by meteoric waters. From late Miocene (Tortonian: Braga et al., 2003) to the present, the combined effect of regional uplift, as well as erosion, contributed to exhumation of the External Betics (e.g. Meijninger and Vissers, 2007). The lower Cretacous age rocks and associated hypogene sulfides were then exposed, resulting more vulnerable to the action of meteoric waters. The present day δ^{18} O value of meteoric waters in the Betic area is around -5‰ (Díaz-Tejeiro et al., 2009). Assuming that isotopic composition of local meteoric waters did not change significantly from Miocene to presentday a temperature range of 12 to 19°C during smithsonite precipitation has been calculated (Fig. 3), using the $\delta^{18}O$ fractionation equation of Gilg et al. (2008). These temperatures are typical of continental near-surface environments in a temperate climate (Coppola et al., 2009). A climate with alternating wet and dry cycles could promote the formation of weathering and oxidizing solutions (Hitzman et al., 2003), which would facilitate karstic development and replacement of the sulfides.

The δ^{13} C of smithsonites vary from -6.3 to +0.4% V-PDB (Fig. 2). These values point to a mixing of 13C-enriched and 13C-depleted sources of carbon (Gilg et al., 2008). A 13C-rich source could result from: i) CO2 from carbonate-bearing host-rocks; ii) atmospheric CO2; and iii) soil CO2 derived from decomposition of C4 plants (Cerling, 1984). The most probable carbon source for 13C-enriched values at Riópar are the host-limestones and the hydrothermal dolomites as they show δ13C average values of +2.7‰ and -0.1‰ respectively (Navarro-Ciurana et al., 2013) (Fig. 2). The release of CO2 by the dissolution of host-carbonates could have been promoted by acid solutions generated during oxidation of the hypogene sulfides (e.g. Williams, 1990).

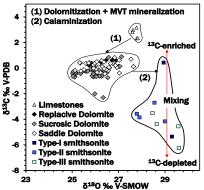


fig 2. $\delta^{18}O$ vs. $\delta^{13}C$ cross-plot of smithsonite-types from the Riópar non-sulfide Zn ores. Limestone and dolomite values are reported by Navarro-Ciurana et al. (2013).

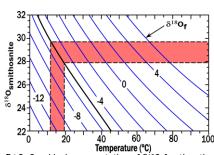


fig 3. Graphical representation of δ^{18} O fractionation curves between smithsonite and water according to Gilg et al. (2008), as a function of fluid temperature. Calculated temperatures for the Riópar smithsonite precipitation (red area) are based on the $\delta^{18}O_f$ value of -5‰ V-SMOW for the fluid.

Organic matter derived decomposition of C3 vegetation in the soils covering the ore is the most probable source for 13C-depleted values (Boni et al., 2003) (Fig. 2). However, an additional 13C-depleted source resulting from the oxidation by bacterial activity of hypogene sulfides, as a consequence of a dropping water table, cannot be ruled

CONCLUDING REMARKS

Riópar non-sulfide Zn mineral assemblage consists of abundant smithsonite and scarce hydrozincite. Their textures and C-O isotope data $(\delta^{18}0: +27.8 \text{ to } +29.6\% \text{ V-SMOW}; \delta^{13}C: -$ 6.26 to +0.43% V-PDB), puts constrains on: i) the calamine deposit-type, which is characterized by direct replacement and karst-fill, must have formed under supergenic conditions; ii) the oxidizing fluid, which was of meteoric origin with temperatures of 12 to 19°C; and iii) the carbon source, that resulted from mixing between two components: CO2 from the dissolution of host-dolomite (13Cenriched source) and CO2 derived from C3 vegetation decomposition (13Cdepleted component).

ACKNOWLEDEMENTS

This research has been funded through the CGL2011-26488 project (Ministerio Español de Economía y Competitividad).

REFERENCES

Boni, M., Gilg, H.A., Aversa, G., Balassone, G., (2003): The "Calamine" of SW Sardinia (Italy): geology, mineralogy and stable isotope geochemistry of a supergene Znmineralization. Econ. Geol., 98, 731-748.

Braga, J., Martín, J.M., Quesada, C. (2003): Patterns and average rates of late Neogene-Recent uplift of the Betic Cordillera, SE Spain. Geomorphology, 50, 3 - 26.

Cerling, T.E. (1984): The stable isotopic composition of modern soil carbonate and its relationship to climate: Earth and Planetary Science Letters, 71, 229-240.

Coppola, V., Boni, M., Gilg, H.A., Balassone, G., Dejonghe, L. (2008). The "Calamine" Nonsulfide Zn-Pb deposits of Belgium: petrographical. mineralogical and geochemical characterization. Ore Geol. Rev., 33, 187-210.

Díaz-Tejeiro, M.F., Rodríguez-Arévalo, J., Castaño, D. (2009): La Red Española de Vigilancia de Isótopos en la Precipitación (REVIP): distribución isotópica especial y aportación al conocimiento del ciclo hidrológico. Ingeniería Civil, 155, 87-97.

Gilg, H.A., Boni, M., Hochleitner, R., Struck, U., (2008): Stable isotope geochemistry of carbonate minerals in supergene oxidation zones of Zn-Pb deposits. Ore Geol. Rev., 33,

117-133

Hitzman, M.H., Reynolds, N.A., Sangster, D.F., Allen. C.R., Carman, C.E. (2003). Classification, genesis, and exploration guides for nonsulphide zinc deposits. Econ. Geol. 98. 685-714.

Large, D. (2001): The geology of nonsulphide zinc deposits - an overview. Erzmetall, 54, 264-276.

Meijninger, B.M.L., Vissers, R.L.M. (2007): Thrust-related extension in the Prebetic (Southern Spain) and closure of the North Betic strait. Rev. Soc. Geol. España, 20, 153-170.

Navarro-Ciurana, D., Vindel, E., Cardellach, E., Gómez-Gras, E., Griera, A., Daniele, L., Corbella, M. (2014): Evidence for hot MVT brines in the Mesozoic Prebetic Basin: the Riópar Zn-Pb depòsits. Macla, (in press).

-, Codina-Miquela, R., Cardellach, E., Gómez-Gras, D., Vindel, E., Griera, A., Daniele, L., Corbella, M. (2013): Dolomitization Related to Zn-(Pb) Deposits in the Río Mundo Area (Riópar, Albacete). Macla, 17, 79-80.

Reichert, J. (2007): A metallogenetic model for carbonate-hosted non-sulphide zinc deposits based on observations of Mehdi Abad and Irankuh, Central Southwestern Iran. PhD thesis Martin-Luther-Universität Halle-Wittenberg, 152 p.

(1990): ΡΔ Williams. Oxide zone geochemistry: Chichester, England. Ellis Horwood Limited, 286 p.