Geochemistry of Gabbroic Xenoliths in the Graciosa Island Vulcão Central Unit (Azores, Portugal)

/ PATRICIA LARREA (1,*), MARCELIANO LAGO (1), ZILDA FRANÇA (2), ELISABETH WIDOM (3), CARLOS GALÉ (4), TERESA UBIDE (1), ENRIQUE ARRANZ (1)

(1) Departamento de Ciencias de la Tierra. Universidad de Zaragoza. C/ Pedro Cerbuna 12, 50009, Zaragoza (España)

(2) Departamento de Geociências, Universidade dos Açores. Ap. 1422, 9501-801, Ponta Delgada (Portugal)

(3) Department of Geology, Miami University. 207 Shideler Hall, Oxford, 45056, Ohio (USA)

(4) Cátedra de Residuos Sudismin. Facultad de Ciencias. Universidad de Zaragoza. C/ Pedro Cerbuna 12, 50009, Zaragoza (España)

INTRODUCTION.

The Graciosa Island belongs to the Central Group of the Azores archipelago, between 39° and 39°O6' N latitudes and 27°56' and 28°O5' W longitudes. It is located within the Azorean microplate, a topographic high near the Mid Atlantic Ridge (MAR), bordered by the Eurasian, African and American plates (*Fig. 1a*).

The island is formed by volcanic rocks that range from basaltic to trachytic terms. Gaspar (1996) recognized three major volcanic complexes (*Fig. 1b*), in order of decreasing age: the Serra das Fontes Volcanic Complex (SFVC), the Serra Branca Volcanic Complex (SBVC) and the Vitória-Vulcão Central Volcanic Complex. The latter comprises two contemporaneous units: the Vitória basaltic Unit (VU) and the Vulcão Central Unit (VCU).

Gabbroic xenoliths have been only found in the Vitória-Vulcão Central Volcanic Complex, both in the VU and the VCU. They are 5 to 30 cm long and show subrounded shapes and sharp contacts.

Petrography and mineral chemistry of the Graciosa gabbros were the focus of preliminary studies (Larrea et al., 2010 in press; Larrea et al., 2010 in this volume). In this work we present the first whole rock geochemical analyses, which correspond to xenoliths from the VCU, and compare them with previously published compositions for their host basalts.

MATERIALS AND METHODS.

Gabbroic xenoliths in the VCU are composed of different proportions of olivine, clinopyroxene, amphibole, plagioclase, Fe-Ti oxides and apatite. According to their petrography and

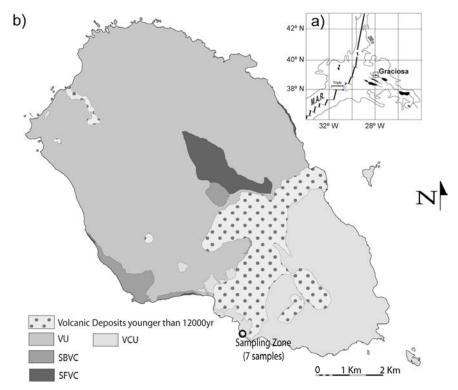


fig 1. a) Location of Graciosa Island within the Azores Archipelago; modified from França et al. (2006) (M.A.R.: Middle Atlantic Ridge). b) Volcanological map of Graciosa Island (modified from Gaspar, 1996).

mineralogical composition they can be subdivided in five groups (Larrea et al., 2010 in this volume): (1) alkaline leucogabbros, (2) amphibolic alkaline gabbros, (3) alkaline gabbros bearing pyroxene and amphibole, (4) transitional gabbros and (5) subalkaline gabbros.

Seven xenoliths were analysed from a basaltic lava flow within the VCU (*Fig.* 1b). They belong to groups 1 to 4.

Sample preparation was carried out in the University of Zaragoza. Whole rock major and trace elements concentrations were determined by ICP-MS, (further details on technical method can be found on García de Madinabeitia et al., 2008) in the Ibercron laboratory (University of the Basque Country).

GEOCHEMISTRY OF THE XENOLITHS.

The xenoliths are classified as gabbros according to their modal compositions; they present low SiO₂ (41.8-47.3%) and MgO (10.5-3.4%) values. variable According to their geochemical affinity, the seven analyzed xenoliths can be divided in two major types, which agree with petrographical and mineral compositional data (Larrea et al., 2010 in press; Larrea et al., 2010 in this volume): alkaline (6 samples. corresponding to the aforementioned groups 1, 2 and 3) and transitional (1

|--|

sample, group 4). SiO₂ reaches its highest values for the transitional group. Alkaline gabbros show maximum Na₂O+K₂O (3.0-4.1%), TiO₂ (2.4-5.1%), P₂O₅ (0.3-4.6%), Nb/Y (0.9-1.1) and Ta (1.2-2.9ppm) contents. Their normalized REE patterns (*fig.* 2) show the highest slopes (La/Lu_N = 5.2-11.9). In contrast, the transitional gabbro presents 2.6% Na₂O+K₂O, 1.1% TiO₂, 0.04% P₂O₅, 0.6 Nb/Y, 0.7ppm Ta and 4.2 La/Lu_N values.

The normalized REE patterns of the alkaline-type xenoliths present rather parallel enriched patterns (*Fig. 2*), although slight differences can be recognized among the different alkaline groups (1, 2 and 3). In any case, alkaline compositions seem to be genetically related and more enriched than E-MORB. In contrast, the transitional composition displays lower REE values, resembling a T-MORB pattern for the LREE (*Fig. 2*).

The VCU basalts hosting the studied xenoliths display an alkaline affinity (Almeida, 2001) and their REE patterns agree with those of the alkaline xenoliths (*Fig.* 2). Therefore, the magmas generating the alkaline-type xenoliths and the basalts may be related.

The relationships among highly incompatible elements (e.g. La, Ce, Th) in VCU basalts and gabbros (Fig. 3) suggest they are related by a fractional crystallization process. Hence, the original magma generating both the VCU basalts and gabbros might be the same.

Regarding the transitional gabbro, it can be included in the same fractional

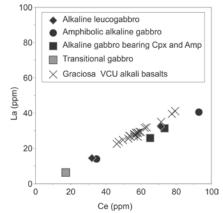


fig 3. La vs Ce plot of the xenoliths and lavas from the VCU host basalts.

crystallization process (Fig. 3). Therefore, although with a slightly different geochemical affinity, its origin is likely to be close to the origin of the alkaline xenoliths.

CONSIDERATIONS.

The geochemical study of the Graciosa island Vulcão Central Unit (VCU) gabbroic enclaves yields the following conclusions:

- According to their geochemical affinity, two major types can be recognized: alkaline (includes groups 1, 2 and 3 from Larrea et al., 2010 in this volume) and transitional (group 4).
- Whole rock analyses agree with the subdivision according to petrographical and mineral compositional criteria of the alkalinetype xenoliths.
- Alkaline gabbros appear to be

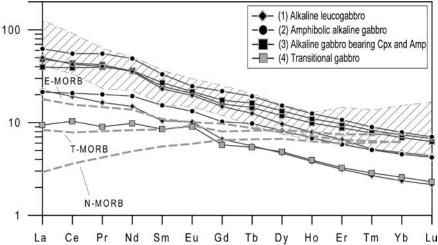


fig 2. Primitive mantle (McDonough & Sun, 1995) normalized REE patterns of the xenoliths and lavas from the VCU. T-MORB, E-MORB and N-MORB primitive mantle normalized REE compositions are also plotted (Klein, 2003).

genetically related among them, and also to the alkali basalts of the VCU which host them.

 The transitional gabbro presents a slightly different geochemical trend, towards a subalkaline composition. However, its origin is likely to be linked to that of the alkaline-type xenoliths.

ACKNOWLEDGEMENTS.

This work is included in the objectives of the pre-doctoral grant B023/10, Diputación General de Aragón (Patricia Larrea Márquez).

REFERENCES.

- Almeida, M.H. (2001): A fonte mantélica na região dos Açores: constrangimentos impostos pelas características geoquímicas de rochas vulcânicas e de xenolitos ultramáficos, Thesis Doctoral. Departamento de Geociências, Universidade dos Açores.
- França, Z., Lago, M., Nunes, J.C., Galé, C., Forjaz, V. H., Pueyo, O., Arranz, E. (2006): Geochemistry of alkaline basalts in corvo Island (Azores, Portugal): preliminary data. Geogaceta, 40, 87-90.
- Gaspar J.L. (1996): Ilha Graciosa (Açores):História Vulcanológica e Avaliaçao do Hazard. Thesis Doctoral, Univ. dos Açores.
- García de Madinabeitia S., Sánchez-Lorda, M.E., Gil-Ibarguchi, J.I. (2008): Simultaneous determination of major to ultratrace elements in geological samples by fusion-dissolution and inductively coupled plasma mass spectrometry techniques. Analytica Chimica Acta, 625, 117–130.
- Klein, E.M. (2003): Geochemistry of the Igneous Oceanic Crust. In: Treatise on Geochemistry, 3 433-463.
- Larrea, P., Lago, M., França, Z.,Widom, E., Galé, C., Ubide, T., Arranz, E. (2010, in press): Enclaves in Graciosa Island (Açores, Portugal): preliminary data. Geogaceta, 47.
- Larrea, P., Lago, M., França, Z., Widom, E., Galé, C., Ubide, T., Arranz, E. (2010): in this volume): Mineralogy of gabbroic xenoliths in the Graciosa Island Vulcão Central Unit (Açores, Portugal). Macla, 13.
- McDonough, W.F. & Sun, C.C. (1995): Composition of the Earth. Chemical Geology, **120**, 223-253.